### Get ready for the new ENFit connector

## **Transition Checklist for Pharmacies**



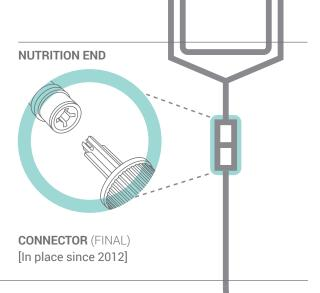
A new design standard for medical device tubing connectors is on its way. Starting with enteral feeding and the new ENFit connector, application-specific standards will help ensure that connectors do not fit into ports other than the type for which they are intended, reducing the incidence of misconnections.

This global patient safety initiative starts in the US, Canada, and Puerto Rico, with the goal of completion in these markets by 2016.

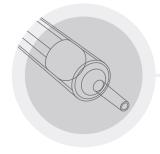
Pharmacies play a crucial role in this transition. You will put the new products into clinicians', patients', and caregivers' hands, so your knowledge and preparedness is key. This is not intended to be a complete list, but use the STEPS below to get started: ■ Familiarize yourself with all the product-specific changes Supplier □ Practice new connections with all products including feeding sets, enteral-specific syringes, communication feeding tubes ■ Understand anticipated timing of the transition ■ Train all pharmacy staff on new processes **Training** ☐ Communicate importance of connector changes to enhance patient safety ■ Explain and demonstrate how new feeding sets will change ☐ Identify a super user for filling prescriptions for medications to be given via feeding tube on each shift and seek hands-on training opportunities ■ Direct product-specific questions to the manufacturer/supplier Education ■ Direct procedural questions to a multidisciplinary transition team Assemble a multidisciplinary transition team to review procedures and protocols to include **Process** new ENFit connectors Assess and update medication preparation and delivery protocols and processes to incorporate new enteral syringes Develop communication mechanisms between prescribers, nursing and pharmacy to identify patients who need medications through a feeding tube ■ Inform prescribers and nursing staff that medication orders must specify route—enteral (tube) or oral (mouth), and not say "po" for both. Until ENFit connectors are fully transitioned, the order must also indicate which connection the patient is using ■ Assess storage space and work flow for enteral-specific syringe line Supply □ Determine need for both oral/catheter tip and enteral-tip syringes, which may be adequate for management most oral use, except neonatal or some pediatric use ■ Reduce excess inventory levels of oral/catheter tip syringes ■ Determine supply levels and sizes of syringes with new ENFit connector and order once □ Delineate between oral/catheter tip and enteral-tip syringes in storage to help ensure proper deployment and use

# **Enteral System Connector Changes**

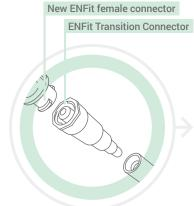
The new design standard impacts the entire enteral feeding system



### PATIENT-ACCESS END



**SYRINGE** (CURRENT)

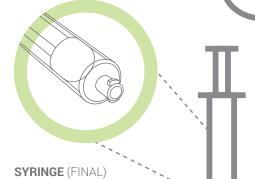


FEEDING TUBE (CURRENT)

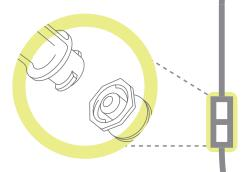


are available.

USMP/MG1/16-0065 8/16



Syringes to administer medicine, flush, hydrate, or bolus feed through enteral tubes will now require a precise enteral-specific fitment.



#### FEEDING TUBE (FINAL)

Changing from male—the stepped or Christmas tree connector—to the new ENFit female connector. The feeding tube port for the administration set will change from female to male.



A.S.P.E.N. www.nutritioncare.org



ISMP www.ismp.org



For more information and to sign up for email updates, visit **StayConnected2014.org**.

ASHP www.ashp.org